

# PHASE I – DELIVERED AND UP-RUNNING

LLS

PYRAMI



# PHASE I – DELIVERED AND UP-RUNNING

........











## PHASE I – SPORTS FACILITIES

# PHASE II MASTER PLAN



101










# **B-URRN**<br/>POWERED BY PHYSIO













### ÷ BATHROOM TERRACE 2.00 x 1.40 2.00×2.80 80 KITCHEN 4.15 x 2.85 1 高 Ö 9 MASTER BEDROOM 4.10 x 4.60 đ GUEST BATHROOM TOILET 0 0 HANH-AA/ TERRACE 8.25 x 1.25 LIVING/ DINING 8.00 x 4.60 KIDS BEDROOM STORAGE 0.90 x 2.45 3.90 x 4.00 VUVUVU Ø ENTRANCE LOBBY 2.40 × 1.65 DRESSING ROOM 2.55 x 2.70 VIANAVIE

**Model A** Layout 1

Size: 188 M2 2 Bedrooms Ground Floor Plan

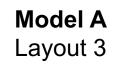




Model A Layout 2

Size: 185 M2 2 Bedrooms Ground Floor Plan

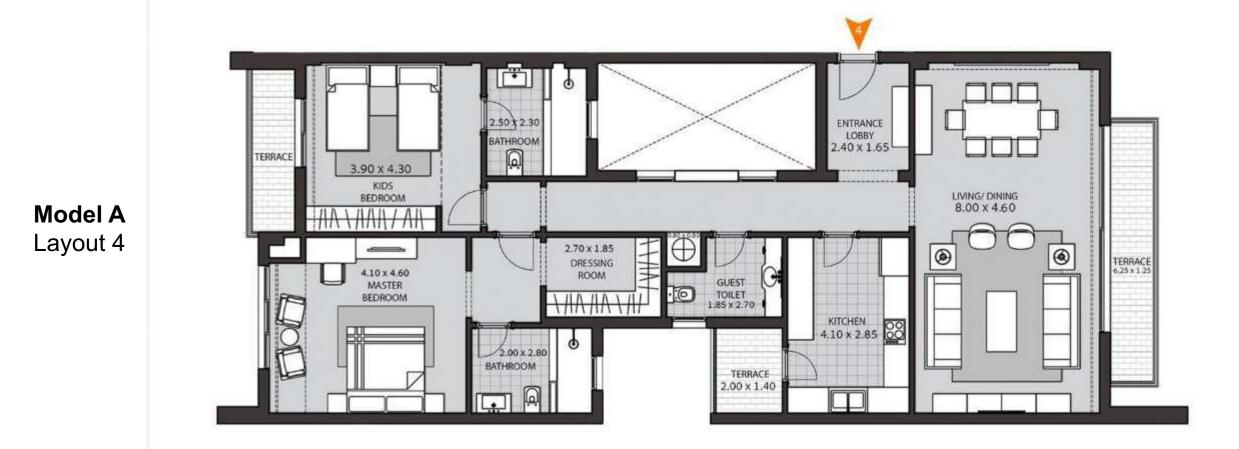






Size: 223 M2 3Bedrooms Typical Floor Plan



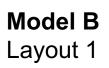


Size: 183 M2 2 Bedrooms Typical Floor Plan









Size: 187 M2 2 Bedrooms Ground Floor Plan





Model B Layout 2

Size: 216 M2 3 Bedrooms Ground Floor Plan



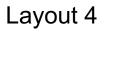


Size: 188 M2 2 Bedrooms Typical Floor Plan




Size: 212 M2 3 Bedrooms Typical Floor Plan





Model B







**Model E** Layout 1

Size:287 M2 Floor Size: 113 M2 Ground Floor Plan





**Model E** Layout 2

Size: 287 M2 Floor Size: 174 M2 First & Roof Floor Plan







